

- 1 R15 \*, 1" x 3" Aluminum double welded floor joist, 16" on center
- 2 Thermofoil insulation with glued and screwed 5/8" tongue & groove plywood floor
- **3** 2" Aluminum double welded sidewalls (1 1/2" on LE)
- 4 Laminated sidewalls with Azdel® on board
- **5** R15 \*, Aluminum trussed vacuum-bonded roof
  - \* EQUIVALENT THERMAL RESISTANCE, R-VALUE
- 6 One-piece Dicor II<sup>®</sup> roof with 12 year limited warranty
- 7 Automotive painted fiberglass front cap with diamond plate rock guard & LED marker lights (N/A on LE)
- 8 Heavy duty slam-latch baggage with doors and finished pass thru storage
- **9** 4- Power stabilizer jacks with individual controls (N/A on LE)
- **10** Twin 20 LB LP bottles with auto switch over & easy access cover (Single 20 LB on LE)
- **11** 15,000 BTU ducted A/C
- **12** Electric power tongue jack with LED light (N/A on LE)
- **13** Aluminum triple entry step
- 14 Aluminum wheels with nitrogen filled tires
- **15** Drop frame (N/A on LE, KTH)

- **16** Tinted safety glass windows
- 17 Enclosed and forced-air heated underbelly
- **18** One piece linoleum flooring throughout
- **19** High density block foam insulated laminated walls & roof
- **20** Aluminum framed & insulated radius front cage
- **21** 35,000 BTU furnace (19,000 BTU on LE)

## **ALTA KEY STANDARD FEATURES & INNOVATIONS**












VACUUM BONDED ROOF Solid 5" Crowned Vacuum Bonded Roof with Extremely High Load Rating Capacity



**100 WATT SOLAR PANEL** Battery / Box, and 30 amp Controller

that is Upgradable to 500 Watts

**GOODYEAR® "ENDURANCE" TIRES** With Aluminum Rims and EZ-Lube® Hubs



**POWER STABILIZER JACKS** 4-Point Individual Controlled Power Stabilizer Jacks (N/A on LE)

PAINTED FIBERGLASS FRONT CAP

Painted Fiberglass Front Cap w/ Flourescent LED Lights & Electric Power Tongue Jack (N/A on LE)



## GLUED & SCREWED PLYWOOD FLOORING

5/8" Tongue and Groove Plywood Floors that are Glued & Screwed on 1" x 3" Aluminum Floor Joist 16" on Center with Forced Air Heated and Enclosed Underbelly




AZDEL® ONBOARD 2" Sidewall Construction with AZDEL® OnBoard (1 1/2" on LE)



## UNIVERSAL DOCKING STATION WITH DROP FRAME CONSTRUCTION

Features Hot & Cold Shower, 110V Recept, Fresh Water Pressure Fill, City Water Connection, Battery Disconnect, SAT/Cable Connections, Motion Light, & 30amp Solar Panel Controller

**#GOEASTTOWES** 



FULL FRAMED ALUMINUM OPENINGS

All Windows, Doors, and Access Panel Openings Fully Framed in 2" Aluminum (1 1/2" on LE)




UNDER BED STORAGE King Size Bed with Plywood Base and Underbed Wardrobe (Most models)

FREE MEMBERSH



3000 CR 6 W ELKHART, IN 46514 574.264.6664 | WWW.EASTTOWESTRV.COM



©2021 East To West, Inc. a Division of Forest River, Inc., a Berkshire Hathaway Company. All Rights Reserved.