



LUXURY FIFTH WHEELS

"CRAFTED WITH QUALITY CONSTRUCTION IN MIND"

- 1 101" Wide Body Chassis W/ Drop Frame Pass-Thru Storage Compartment
- **2** 6- Point Hydraulic Automatic Leveling System
- 3 MORryde Step Above[®] Entry Steps
- 4 Metal Slam Latch Cargo & LP Doors
- 5 Hi-Gloss Gel Coated Fiberglass Exterior
- 6 Dicor Diflexx II[®] TPO Roof w/ 12 Year Warranty
- 7 Azdel Onboard[®] Laminated Sidewalls w/ 1.5 LB Block Foam
- 8 Azdel Onboard[®] Laminated Slide-Out End Wall w/1.5 LB Block Foam
- Azdel Onboard[®] Laminated Slide-Out Roof
 w/ 1.5 LB Block Foam
- 10 Azdel Onboard[®] Laminated Rear Wall
- 11 Double Welded Aluminum Sidewall Framing
- 12 Double Welded Aluminum Floor Joists (16" On Center)

- 13 Glued & Screwed 5/8" Tongue & Groove Plywood Floor (No OSB)
- 14 Formaldehyde Free Fiberglass Insulation in Roof, Front Cap & Main Floor
- 15 Radiant Technology Composites™ Foil Insulation in Roof, Front Cap & Underbelly
- 16 Heated, Insulated & Enclosed Underbelly w/ Circulating Heat
- 17 12v Heat Pads On Holding Tanks
- 18 MORryde[®] CRE 3000 Suspension
- MORryde[®] Heavy Duty Shackles & Wet Bolt Kit
- Dexter[®] Heavy Duty 4,000 LB Springs
- Dexter[®] Gladiator Thick Wall 7,000 LB Axles
- w/ Nev-R-Adjust[®] Brakes
- Nitro Filled G-Range Tires

AHARA KEY STANDARD FEATURES & INNOVATIONS



6

9

5

(13)

12

SEASONS PACKAGE

thana


17


1


2

7









AZDEL ONBOARD™

Laminated Sidewall Construction w/ AZDEL Onboard™

GLUED & SCREWED PLYWOOD FLOORING

5/8" Tongue & Groove Plywood Floors Glued & Screwed on Aluminum Floor Joist (16" on Center)

ALUMINUM FRAMED SIDEWALL OPENINGS

All Window, Door & Cargo Openings Fully Framed w/ Welded 2" Aluminum Tubes



AUTOMATIC LEVELING SYSTEM 6-Point Hydraulic Automatic Leveling System



HIGH-EFFICIENCY TRIPLE A/C SYSTEM

3 Independently Controlled A/C's Provide Maximum Cooling in Hot Weather




DROP FRAME PASS-THRU STORAGE

Over 80 Cubic Feet of Unobstructed Pass-Thru Storage



UNIVERSAL DOCKING STATION

Nautilus[®] P4 Universal All-In-One Docking Station Provides Convenient, Multi-Function Water Management



MORRYDE® CRE 3000 SUSPENSION

#GOEASTTOWES1

3" of Suspension Travel to Add Protection From Road Shock



MORRYDE® HEAVY DUTY SHACKLES & WET BOLT KIT

Easily Extend The Life of Bushings and Bolts w/ Periodic Lubrication




NITROGEN FILLED G-RANGE TIRES

FREE MEMBERSH to Forest River Owners' G

14-Ply Nitrogen Filled G-Range Tires Rated for 4,080 LBS Each



3000 CR 6 W ELKHART, IN 46514 574.264.6664 | WWW.EASTTOWESTRV.COM



©2022 East To West, Inc. a Division of Forest River, Inc., a Berkshire Hathaway Company. All Rights Reserved.